

(A High Impact Factor, Monthly, Peer Reviewed Journal) Visit: <u>www.ijirset.com</u> Vol. 6, Issue 11, November 2017

# **Engineering Properties of Bentonite Stabilized With Admixture (Rubber Tyre Chips)**

### Deepanshu Solanki<sup>1</sup>, Mayank Dave<sup>1</sup>, Ankit Maheshwari<sup>1</sup>

M.E. Scholar, Dept. of Civil Engineering, M.B.M. Engineering College, J.N.V. University, Jodhpur, Rajasthan, India<sup>1</sup>

**ABSTRACT**: Engineering structures are unsafe when constructed on weak or expansive soils. Improvement ofload bearing capacity of the soil may be carried out by numerous ground improvement techniques. This study has been performed to evaluate the engineering properties of bentonitewhen it is mixed with the different percentage viz. 0.05%, 0.075%, 0.25%, 0.50%, 0.75% and 1.00% by weight of admixture that is rubber tyre chips. Admixture strips were cut into different sizes and were mixed with bentonite.Standard Proctor Compaction tests and California Bearing Ratio tests wereperformed to evaluate the mechanical response of reinforced soil in terms of compaction characteristics and penetration resistance.

KEYWORDS: Bentonite, California Bearing Ratio tests, Rubber Tyre Chips, Standard Proctor Compaction tests.

### I. INTRODUCTION

One of the major environmental concerns worldwide is solid waste management. In India, the scraptyres are being generated and accumulated in large volumes causing an increasing threat to the environment and thus recycling of these non-hazardous solid wastes is carried out inorder to eliminate their ardous effects. The potential of using rubber tyre chips in numerous civil engineering works has been studied for more than 20 years. Applications where tyres can be used have proven to be effective in protecting the environment and conserving natural resources.

Soil as available in the raw form is not suitable for construction purposes because of its weak strength, expansive and/or swelling characterisitics. Soil stabilization is the alteration of soil to enhance its physical, mechanical and engineering properties so as to meet its purpose of use. Stabilization can increase the shear strength of a soil and/or control the shrink-swell properties of a soil, thus improving its load bearing capacity to support various structures and sub-structures.

### II. MATERIALS USED FOR STUDY

### **2.1 BENTONITE**

The term Bentonite was first used for a clay found in about 1890 in upper cretaceous tuff near Fort Benton, Wyoming.Bentonite is a clay generated frequently from the alteration of volcanic ash, consisting predominantly of smectite minerals, usually montmorillonite. Other smectite group minerals include hectorite, saponite, beidelite and nontronite. Smectites are clay minerals, i.e. they consist of individual crystallites the majority of which are  $< 2\mu m$  in largest dimension. Smectite crystallites themselves are three-layer clay minerals. They consist of two tetrahedral layers and one octahedral layer. In montmorillonite tetrahedral layers consisting of [SiO4] - tetrahedrons enclose the [M(O5,OH)]-octahedron layer (M = and mainly Al, Mg, but Fe is also often found).

In other words, Bentonite is an absorbent aluminium phyllosilicate clay consisting mostly of montmorillonite (exhibits large swelling and shrinkage). Bentonite was collected from a factory situated in the Basni area of Jodhpur district.



(A High Impact Factor, Monthly, Peer Reviewed Journal)

Visit: <u>www.ijirset.com</u>

### Vol. 6, Issue 11, November 2017

### 2.2 RUBBER TYRE CHIPS

In recent decades, the worldwide growth of the automobile industry and the increasing use of cars as the main means of transport have tremendously boosted tyre production. This has generated massive stockpiles of used tyres. Extensive research projects were carried out on how to use used tyres in different applications. In case of fire, waste tyres generate toxic gases such as dioxin that could result in severe pollution problems.

The tyres are made up of mainly by rubber. Rubber consists of a complex mixture of elastomers, polyisoprene, polybutadiene and stirene-butadiene. Stearic acid (1.2%), zinc oxide (1.9%), extender oil (1.9%) and carbon black (31%) are also important components of tyres. The rubber tyres were cut into chips of different sizes varying from 1 mm - 25 mm in width and 3 mm - 50 mm in length. Added amount of rubber tyre had been varied in proportions of 0.05%, 0.075%, 0.25%, 0.50%, 0.75% and 1.00% by weight.

### III. EXPERIMENTAL PROGRAMME

The following testswere conducted:

- 1. Standard Proctor Compaction test to determine the different dry densities of bentonite and maximum dry density at the optimum moisture content.
- 2. California Bearing Ratio test to determine the % CBR values for bentonite mixed with different mix composition of admixture (rubber tyre waste) in unsoakedconditions.

### IV. TEST RESULTS

### 4.1 STANDARD PROCTOR TEST

The maximum dry density (MDD) of the bentonite without any admixture mixed is obtained as 1.35 gm/cc at theoptimum moisture content (OMC)equal to 24%. The dry density variation with water content for bentonite is tabulated below in Table 1 and graphically shown below in Figure 1:

| S. No. | % WATER ADDED (BY WEIGHT) | DRY DENSITY (gm/cc) |
|--------|---------------------------|---------------------|
| 1      | 8                         | 1.13                |
| 2      | 10                        | 1.15                |
| 3      | 12                        | 1.16                |
| 4      | 14                        | 1.2                 |
| 5      | 16                        | 1.22                |
| 6      | 18                        | 1.25                |
| 7      | 20                        | 1.3                 |
| 8      | 22                        | 1.31                |
| 9      | 24                        | 1.35                |
| 10     | 26                        | 1.29                |

### Table 1: Dry density variation with water content for bentonite



(A High Impact Factor, Monthly, Peer Reviewed Journal) Visit: <u>www.ijirset.com</u>

Vol. 6, Issue 11, November 2017

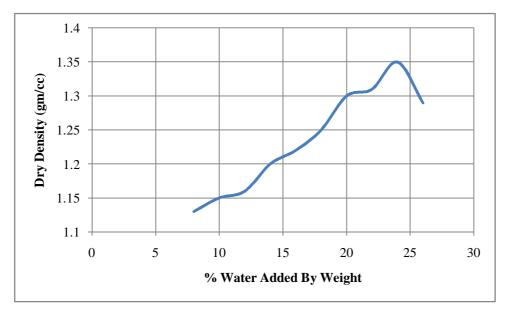


Figure 1: Dry density variation of bentonite clay with water content

### 4.2 CALIFORNIA BEARING RATIO TEST

The results of the unsoaked CBR tests conducted at MDD of 1.35 gm/cc, 1.29 gm/cc and 1.25 gm/cc are tabulated below:

## TABLE 2: Mix Compositions, Symbols for Unsoaked CBR Test at MDD 1.35 gm/cc and % CBR Value of Bentonite Clay with Each Mix Composition

| MIX NO. | MIX COMPOSITION              | SYMBOL | % CBR VALUE |
|---------|------------------------------|--------|-------------|
| 1       | 0.05% Admixture + Bentonite  | CA1    | 4.138       |
| 2       | 0.075% Admixture + Bentonite | CA2    | 4.877       |
| 3       | 0.25% Admixture + Bentonite  | CA3    | 5.088       |
| 4       | 0.50% Admixture + Bentonite  | CA4    | 4.109       |
| 5       | 0.75% Admixture + Bentonite  | CA5    | 3.675       |
| 6       | 1.0% Admixture + Bentonite   | CA6    | 3.306       |

# TABLE 3: Mix Compositions, Symbols for Unsoaked CBR Test at MDD 1.29 gm/cc and % CBR Value of Bentonite Clay with Each Mix Composition

| MIX NO. | MIX COMPOSITION              | SYMBOL | % CBR VALUE |
|---------|------------------------------|--------|-------------|
| 1       | 0.05% Admixture + Bentonite  | CC1    | 4.582       |
| 2       | 0.075% Admixture + Bentonite | CC2    | 4.631       |
| 3       | 0.25% Admixture + Bentonite  | CC3    | 5.493       |
| 4       | 0.50% Admixture + Bentonite  | CC4    | 4.487       |
| 5       | 0.75% Admixture + Bentonite  | CC5    | 3.751       |
| 6       | 1.0% Admixture + Bentonite   | CC6    | 2.949       |



(A High Impact Factor, Monthly, Peer Reviewed Journal)

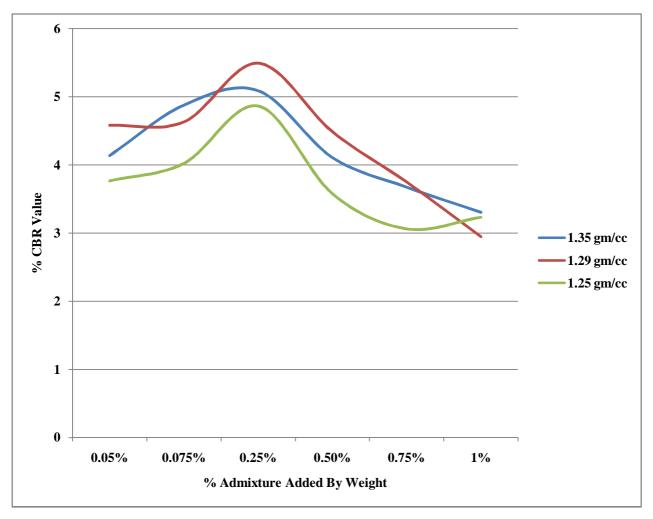
Visit: <u>www.ijirset.com</u>

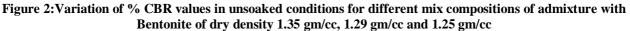
### Vol. 6, Issue 11, November 2017

## TABLE 4: Mix Compositions, Symbols for Unsoaked CBR Test at MDD 1.25 gm/cc and % CBR Value of Bentonite Clay with Each Mix Composition

| MIX NO. | MIX COMPOSITION                   | SYMBOL | % CBR VALUE |
|---------|-----------------------------------|--------|-------------|
| 1       | 0.05% Admixture + Bentonite Clay  | CB1    | 3.767       |
| 2       | 0.075% Admixture + Bentonite Clay | CB2    | 4.023       |
| 3       | 0.25% Admixture + Bentonite Clay  | CB3    | 4.865       |
| 4       | 0.50% Admixture + Bentonite Clay  | CB4    | 3.577       |
| 5       | 0.75% Admixture + Bentonite Clay  | CB5    | 3.062       |
| 6       | 1.0% Admixture + Bentonite Clay   | CB6    | 3.232       |

The graphical variation of the percentage CBR values in unsoaked conditions for different mix compositions of admixture with Bentonite is shown below.







(A High Impact Factor, Monthly, Peer Reviewed Journal)

Visit: www.ijirset.com

### Vol. 6, Issue 11, November 2017

From the above graph it is clear that among the three samples taken for the study, the maximum CBR value is obtained for dry density of bentonite of 1.29 gm/cc. It is also stated here that the maximum CBR value is obtained when the percentage by weight of admixute (rubber tyre chips) mixed with the bentonite is 0.25%.

#### V. CONCLUSIONS

The following conclusions can be made from the above study:

- 1) It is observed that the CBR values first increases when the percentage by weight of admixture (rubber tyre chips) mixed with the bentonite increases upto 0.25% and then with the increase in percentage by weight of admixture the CBR values decreases.
- 2) The above observation is same for all the three samples and thus it is concluded that the variation of CBR values with the percentage by weight of admixture is independent of the dry density of the bentonite.
- 3) It is also seen here that the maximum CBR value is obtained when the percentage by weight of admixture mixed with the bentonite is 0.25% irrespective of the dry density of the bentonite.
- 4) It is clear that among the three samples taken for the study, the maximum CBR value is obtained for dry density of bentonite equal to 1.29 gm/cc.
- 5) Rubber tyre chips can be used as admixture and thus its recyling helps in reducing environmental problem related to its dumping and/or disposal.

#### REFERENCES

- [1] Chen, F. H. (1988) "The Basic Physical Properties of Expansive Soils", Proc. 3'd Int. Conf, on Expansive Soils, Haifa, Israel.
- [2] Ameta, N. K. Purohit, D. G. M. Wayal, A. S. (2007) Economics of stabilizing bentonite soil with lime-phosphogypsum. EJGE, 12(E), 1-8.
- [3] Singh, A (1987) "Modern Geotechnical Engineering". Hand book of soil mechanics.
- [4] Singh, A, (1981) "Soil Engineering in theory and practice", Vol-II Asia Publishing House.
- [5] Ameta N.K. and Abhay Shuvaji Wayal, "Effect of Bentonite on Permeability of Dune Sand", E.J.G.E., Vol. 13-Bund. A, 2008
- [6] Dr. A.S. Wayal, Dr. N.K. Ameta, Dr. D.G.M. Purohit, "Dune Sand Stabilization Using Bentonite and Lime" JERS Vol. III, Issue I, January-March, 2012 pp. 58-60.
- [7] Alam Singh Basic Soil Mechanics and Foundation (CBS Publishers and distributors, India 2009).
- [8] Chen, F. H., "Foundations on Expansive Soils", 2nd Ed., Elsevier Scientific Publishing Co., Amsterdam, the Netherlands, 1988.
- [9] Choudhary, A.K., Jha, J. N. and Gill, K. S., "A study on CBR behavior of waste admixture strip reinforced soil", Emirates J. for Engg. Res., Vol. 15, Issue No. 1, pp.51 57,2010
- [10] Rajkumar Nagle et.al (2014) ".Comparative study of CBR of soil, reinforced with natural waste admixture material" Int. J. of Engineering and Science Research, Vol. 4, Issue.6, pp 304-308, 2014.
- [11] Purohit D.G.M., Ametha N.K. and Abhay Shivaji Wayal, "Characteristics, Problems and Remedies of Expansive Soils of Rajasthan, India"E.J.G.E., Vol. 13 – Bundle A, 2008.
- [12] Al-Rawas, A.A., Taha, R., Nelson, J.D., Al-Shab., T. and Al-Siyabi, H., A Comparative Evaluation of Various Additives Used in the Stabilization of Expansive Soils, Geotechnical Testing Journal, GTJODJ, ASTM No. 25 (2) 2002, pp199-209